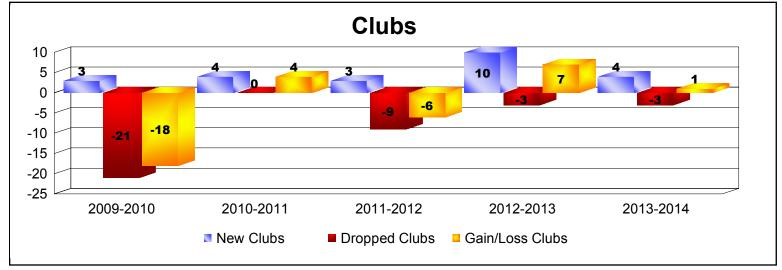
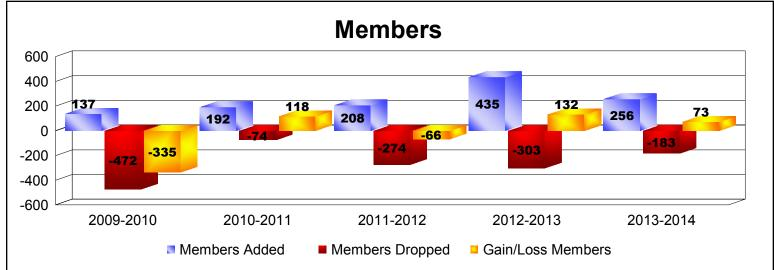
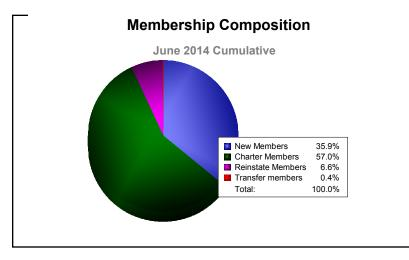
District 305 S3

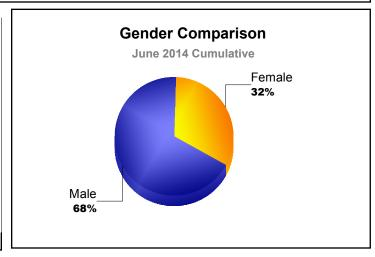
As of June 2014 Cumulative

Year	New Clubs	Dropped Clubs	Gain/ Loss Clubs	New Members	Charter Members	Reinstate Members	Transfer Members	Total Member Added	Total Members Dropped	Gain/ Loss Members
2009-2010	3	-21	-18	71	62	1	3	137	-472	-335
2010-2011	4	0	4	76	100	14	2	192	-74	118
2011-2012	3	-9	-6	116	63	29	0	208	-274	-66
2012-2013	10	-3	7	144	244	11	36	435	-303	132
2013-2014	4	-3	1	92	146	17	1	256	-183	73
Average	5	-7	-2	100	123	14	8	246	-261	-16









MBR0065 Page 1 of 1 9/2/2014 12:32:56PM